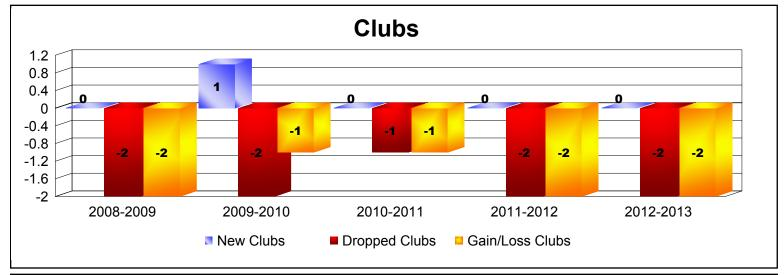
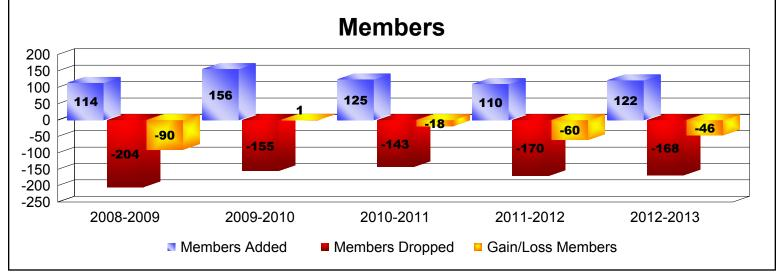
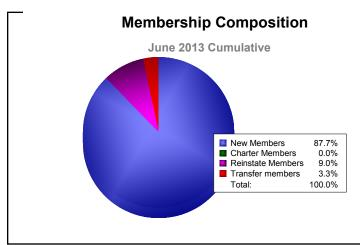
District 37 S

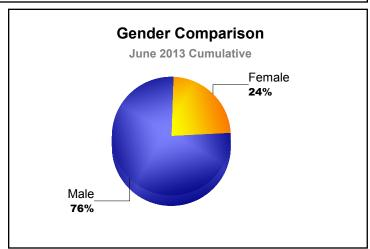
As of June 2013 Cumulative

Year	New Clubs	Dropped Clubs	Gain/ Loss Clubs	New Members	Charter Members	Reinstate Members	Transfer Members	Total Member Added	Total Members Dropped	Gain/ Loss Members
2008-2009	0	-2	-2	109	0	2	3	114	-204	-90
2009-2010	1	-2	-1	120	23	6	7	156	-155	1
2010-2011	0	-1	-1	114	0	6	5	125	-143	-18
2011-2012	0	-2	-2	101	0	6	3	110	-170	-60
2012-2013	0	-2	-2	107	0	11	4	122	-168	-46
Average	0	-2	-2	110	5	6	4	125	-168	-43









MBR0065 Page 1 of 1 9/12/2013 11:20:33AM